

Alibi Reader Software

Program for readout and export of data stored in Alibi Memory of balances series R

Did you know that Alibi Reader has already been published!

Click to download

Application can be downloaded from website: http://www.radwag.com/english/10_alibi_reader.htm

Installation

Unpack downloaded ZIP file.

Run unpacket EXE file to start installation.

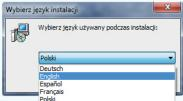
Select an installation language and press OK. Next follow the displayed instructions.

After installation a program shortcut will appear in the Start Menu.















Export of Alibi Memory

Place USB Flash Drive in slot of the balance.

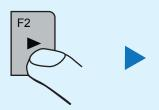
Following information will be displayed on the screen:







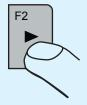
Press F2 button on the balance.



Export file information will be displayed on the screen:



Press F2 button to confirm export of chosen file.





Alibi Reader Software

Program for readout and export of data stored in Alibi Memory of balances series R

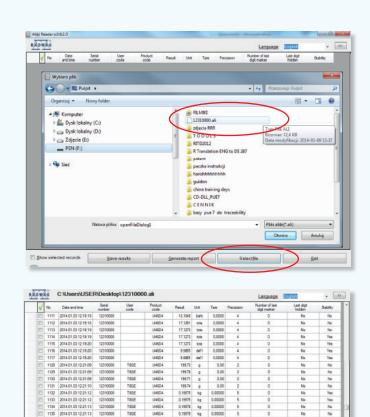
Readout Alibi Memory

Place USB Flash Drive (with data from the balance) in USB slot of your PC.

Run Alibi Reader application. Select file *.ALI (from USB Flash Drive) to be opened.



You will see all weighments stored in Alibi Memory of the balance.



Reports

